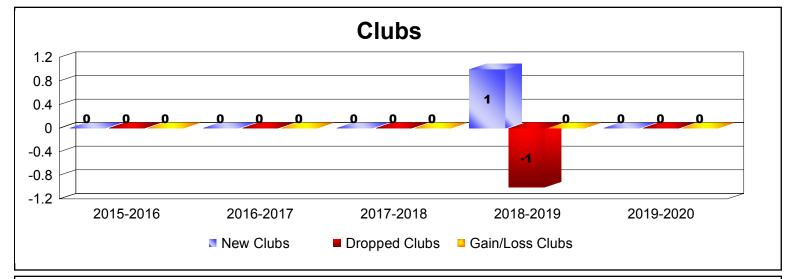
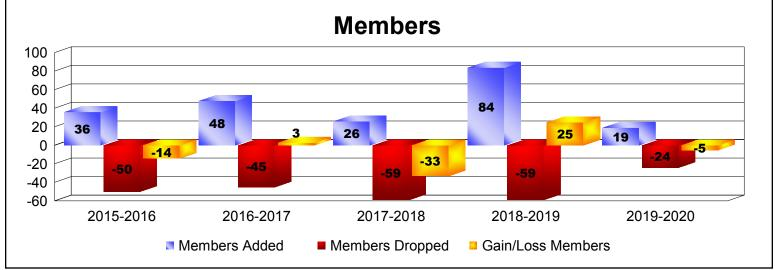
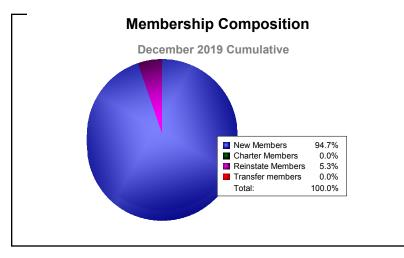
District 113

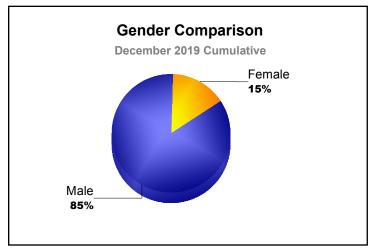
As of December 2019 Cumulative

Year	New Clubs	Dropped Clubs	Gain/ Loss Clubs	New Members	Charter Members	Reinstate Members	Transfer Members	Total Member Added	Total Members Dropped	Gain/ Loss Members
2015-2016	0	0	0	35	1	0	0	36	-50	-14
2016-2017	0	0	0	46	0	1	1	48	-45	3
2017-2018	0	0	0	25	0	0	1	26	-59	-33
2018-2019	1	-1	0	58	25	1	0	84	-59	25
2019-2020	0	0	0	18	0	1	0	19	-24	-5
Average	0	0	0	36	5	1	0	43	-47	-5









MBR0065 Page 1 of 1 1/6/2020 4:35:07AM